

Art- Sculptures

Innovation


Prior Knowledge

Previously, the children have made collages using scissors and created tree sculptures at Forest School.

They have learnt about Everyday Materials and their uses in Science.

What is

pollution?



Lesson 1: I can explain what a sculpture is.

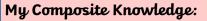
Lesson 2: I can understand that artists can use plastic to make sculptures in order to reduce plastics pollution.

Lesson 3: I can explore the work of Veronkia Richterova and discuss it.

tles to make a sculpture.

Lesson 5: I can decorate my sculpture using acrylic

Lesson 6: I can evaluate my structure by explaining the process and considering what went well, as well as any changes I would make.



I can use sculpture to develop and share my ideas, experiences and imagination.

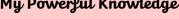
My Powerful Knowledge:

I am beginning to develop a wide range of art and design techniques in using shape, form and space.


My Component Knowledge:

Lesson 4: I can experiment with using plastic bot-

paints.







Key Vocabulary

AND FED

Tier 1: Shape, object, colour, glue, plastic, bottles, scissors

Tier 2: Base, mask, sculpture, attach, papier-mâché, environment,



Who is Veronika Richterova?



What can a sculpture be made from?