

D&T: Fridge magnets

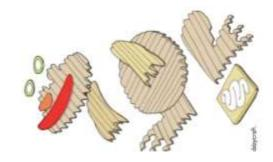
Innovation

Prior learning

In Reception, we made cards and decorated them with different materials.

In Year 1 we used sliders and levers to make Christmas cards.





My Component Knowledge

Lesson 1: I can think about what fridge magnets are used for at home.

Lesson 2: I can understand what the purpose of a fridge magnet is.

Lesson 3: I can experiment with layering card to make an animal.

Lesson 4: I can make a design specification for a fridge magnet.

Lesson 5: I can make my fridge magnet.

Lesson 6: I can evaluate my fridge magnet against a design specification.

My Composite Knowledge:

I can consider what the purpose of a product is and make a design specification for my own fridge magnet.

My Powerful Knowledge:


I can experiment with different materials and explore existing products then use this to inform ideas for my own design.

Key vocabulary


Tier 1: shape, make

Tier 2: magnet, layer, fridge

Tier 3: position, popular, evaluate



How did you make your fridge magnet?



What might it hold on your fridge at home?